## UL-EU CERTIFICATE

Certificate No. UL-EU-01203-CPR

Page 1/45

Date of Issue 2021-09-28

Certificate Holder ROCKWOOL Ltd

Wern Tarw Pencoed Bridgend South Wales CF35 6NY

Manufacturer A/008

Certified Product Type Fire Stop - Sealant

Product Trade Name FirePro Acoustic Intumescent Sealant

Trademark N/A

Rating/Classification See Appendix

Harmonised Technical Specifications EAD 350454-00-1104, September 2017/ EAD 350141-00-

1106, September 2017 / EN 13501-2

Expiry date 2031-09-27





Authorized Certification Decision Maker Chris Miles This is to certify that representative samples of the Certified Product listed above have been investigated by Underwriters Laboratories to the Standard(s) indicated on this Certificate, in accordance with the UL Global Services Agreement and the UL-EU Mark Service Terms and Conditions ("Agreement"). The Certificate Holder is entitled to use the UL-EU Mark for the Certified Product listed on the certificate and manufactured at the production site(s) listed, in accordance with the terms of the Agreement. Only those products bearing the UL-EU Mark for Europe should be considered as being covered by UL's UL-EU Mark Service. This Certificate shall remain valid through the Expiration date, unless a Standard identified on this Certificate is amended or withdrawn prior to that date or there is a non-compliance with the Agreement.



Certificate No. UL-EU-01203-CPR

Page 2/45

Date of Issue 2021-09-28

This certificate relates to the use of FirePro Acoustic Intumescent Sealant for fire stopping where there are joints in or between walls & floors or service penetrations through floors and walls. The detailed scope is given in pages 3 to 44 of this Certificate. This shows the thickness and acceptable dimensions, substrates and orientations required to provide fire resistance periods of up to 240 minutes for differing services and wall/floor constructions.

The product is certificated on the basis of:

- i) Inspection and surveillance of factory production control by UL
- ii) Fire resistance test data in accordance with EN 1366-3: 2009 and 1366-4: 2006
- iii) Classification in accordance with EN 13501-2
- iv) Durability and Servicability as defined in EAD 350454-00-1104 and EAD 350141-00-1106

The movement capability of FirePro Acoustic Intumescent Sealant joint seals is restricted to  $\leq 7.5\%$  unless specifically stated within the tables below

The durability class of FirePro Acoustic Intumescent Sealant is Type X -

Intended for use in conditions exposed to weathering and all lower classes



Certificate No. UL-EU-01203-CPR

Page 3/45

**Date of Issue** 2021-09-28

Assessment method	Essential characteristic	Product Performance
	BWR 2 Safety in case of fire	$\times$
EN 13501-1	Reaction to fire	No performance determined
EN 13501-2	Resistance to fire	See pages 6 - 44
	BWR 3 Hygiene, health and environment	
Declaration of manufacturer & EN 16516	Content, emission and/or release of dangerous substances	Use categories: IA2 Declaration of manufacturer
EN 1026:2000	Air permeability (material property)	See page 4
EAD 350141-00-1106, Annex C & EN 12390-8	Water permeability (material property)	No performance determined
	BWR 4 Safety in use	
EOTA TR 001:2003	Mechanical resistance and stability	No performance determined
EOTA TR 001:2003	Resistance to impact/movement	No performance determined
EOTA TR 001:2003 ISO 11600 & EAD 350141-00-1106, Clause 2.2.13	Adhesion	7.5P*
EAD 350141-00-1106, Clause 2.2.12	Durability	Type X
EAD 350141-00-1106, Clause 2.2.13	Movement capacity	See pages 13, 14, 21, 22, 26 & 27
EAD 350141-00-1106, Clause 2.2.14	Cycling of perimeter seals for curtain walls	No performance determined
EAD 350141-00-1106, Clause 2.2.15	Compression set	No performance determined
EAD 350141-00-1106, Clause 2.2.16	Linear expansion on setting	No performance determined
A/II. VII. VII.	BWR 5 Protection against noise	VII. VII. VII.
EN 10140-1,2,4,5/ EN ISO 717-1	Airborne sound insulation	Rw(C;Ctr)= 63 (-1;-7) dB
В	WR 6 Energy economy and heat retention	
EN 12664, EN 12667, EN 12939, EN ISO 8990, EN ISO 6946, EN ISO 10456	Thermal properties	No performance determined
EN ISO 12572, EN 12086, EN ISO 10456	Water vapour permeability	No performance determined



Certificate No. UL-EU-01203-CPR

Page 4/45

Date of Issue 2021-09-28

FirePro Acoustic Intumescent Sealant: Air Permeability according to BS EN 1026							
<b>D</b> ( <b>D</b> )	Results under pos	sitive chamber pressure	Results under negative chamber pressur				
Pressure (Pa)	Leakage (m³/h)	Leakage (m³/m²/ h)	Leakage (m³/h)	Leakage (m³/m²/ h)			
50	0.0	0.0	0.0	0.0			
100	0.0	0.0	0.0	0.0			
150	0.0	0.0	0.1	2.8			
200	0.0	0.0	0.1	2.8			
250	0.0	0.0	0.1	2.8			
300	0.0	0.0	0.0	0.0			
450	0.1	2.8	0.1	2.8			
600	0.1	2.8	0.1	2.8			

FirePro Acoustic Intumescent Sealant: Analytical VOC Results						
Solid content % mass	Water content, % mass	Exempt compounds, % mass	VOC less water less exempt compounds, g/l	VOC limit g/l		
76.8	2**	0***	350	750*		

<sup>\*</sup> VOC limit for other sealants



<sup>\*\*</sup> Given by client

<sup>\*\*\*</sup> No information about exempt compounds. Set to zero.

Certificate No. UL-EU-01203-CPR

Page 5/45

Date of Issue 2021-09-28

FirePro Acoustic Intumescent Sealant: Acoustic performance according to BS EN ISO 10140-2:2010						
Configuration	R <sub>w</sub> (C; C <sub>tr</sub> ) Specimen only, 1m <sup>2</sup>	R <sub>w</sub> (C; C <sub>tr</sub> ) Partition & Specimen, 14.2m <sup>2</sup>	D <sub>new</sub> Partition & Specimen, 14.2m <sup>2</sup>			
$\langle \times \rangle$	51 (-1; -6)	63 (-1; -7)	61 (-1; -6)			
FirePro Acoustic Intumescent Sealant on source room side of wall, 15mm deep x 60mm wide x 2000mm high, with 55mm deep Stonewool (60kg/m³)	Rating Curve (ISO 717-1) — Sound Reduction Index, R, in dB	Rating Curve (ISO 717-1) — Sound Reduction Index, R, in dB	Rating Curve (ISO 717-1) — Sound Reduction Index, R, in dB			
FirePro Acoustic Intumescent Sealant on source room side of wall, 25mm deep x 60mm wide x 2000mm high, with 55mm deep Stonewool (60kg/m³)	51 (-1; -6)	63 (-1; -7)	61 (-1; -6)			



Certificate No. UL-EU-01203-CPR

Page 6/45

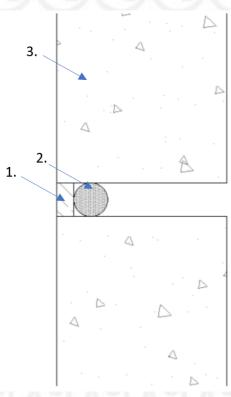
Date of Issue 2021-09-28

#### **Linear Joint Seals**

#### Rigid Walls Minimum Thickness 100mm

Single sided linear joint in wall

Concrete or masonry walls ≥100mm with a density of ≥650kg/m³



#### Key

- 1. <u>FirePro Acoustic Intumescent</u> <u>Sealant Installed Either Side of Wall</u>
- 2. Backing Material
- 3. Rigid Wall

<b>ひことひことひ</b>	CLVCLV		TV-FV-FV-FV
Substrate	Depth (mm)	Backing Material	Classification
	25		E 120 – V – X – F – W 00 to W 50, EI 60 – V – X – F – W 00 to W 50
Concrete / masonry	2:1 ratio (width:depth) & Min. 10	PE backing rod, glass wool, stone wool or ceramic wool	E 120 – V – X – F – W 00 to W 50, EI 45 – V – X – F – W 00 to W 50



UL-EU-01203-CPR Certificate No.

> 7/45 Page

2021-09-28 **Date of Issue** 

Min. 10

Single sided linear joint in steel faced wall

Steel - Concrete or masonry walls ≥100mm with a density of ≥650kg/m<sup>3</sup> 1. FirePro Acoustic Intumescent Sealant Installed Either Side of Wall 3. 2. Backing Material 3. Rigid Wall 4. Steel 2. Substrate Depth (mm) Classification **Backing Material** E 120 - V - X - F - W 00 to W 20,10 EI 20 - V - X - F - W 00 to W 20 PE backing rod, glass wool, Concrete or masonry / steel 2:1 ratio stone wool or ceramic wool E 45 - V - X - F - W 00 to W 50, (width:depth) &

27-CP-F0855 Issue: 3.1



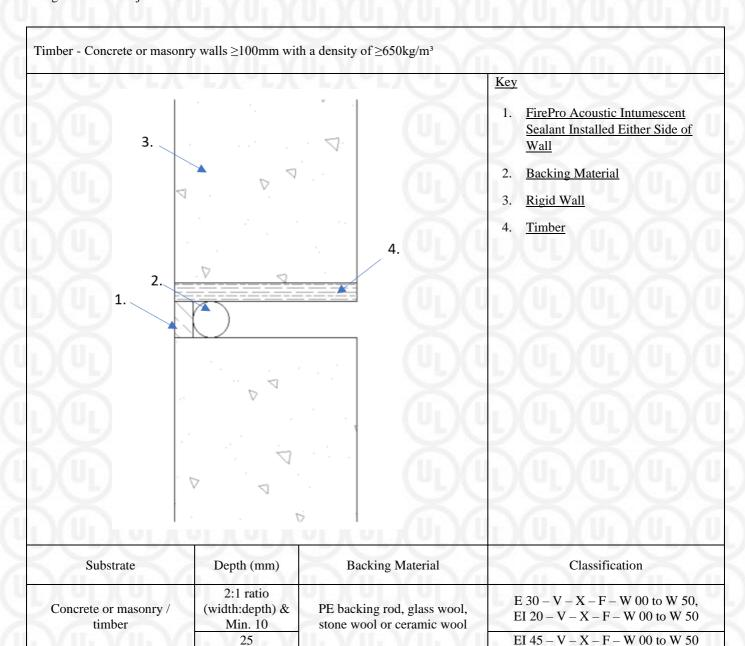
EI 20 - V - X - F - W 00 to W 50

Certificate No. UL-EU-01203-CPR

Page 8/45

Date of Issue 2021-09-28

Single sided linear joint in timber faced wall





Certificate No. UL-EU-01203-CPR

Page 9/45

Date of Issue 2021-09-28

#### **Rigid Walls Minimum Thickness 150mm**

Double sided linear joint seal in wall

Concrete or masonry walls ≥150mm with a density of ≥650kg/m³ Key FirePro Acoustic Intumescent Sealant 3. **Backing Material** Rigid Wall 2. Substrate Depth (mm) **Backing Material** Classification Stone wool or ceramic wool EI 240 - V - X - F - W 00 to W 60 Concrete / masonry 30  $(\geq 40 \text{mm} \geq 45 \text{kg/m}^3)$ 



Certificate No. UL-EU-01203-CPR

Page 10/45

Date of Issue 2021-09-28

Double sided linear joint seal in wall

Concrete or masonry walls ≥150mm with a density of ≥650kg/m³ FirePro Acoustic Intumescent Sealant 3. **Backing Material** Rigid Wall 2. 1. Substrate Depth (mm) **Backing Material** Classification PE backing rod, glass wool, Concrete / masonry 25 EI 240 - V - X - F - W 00 to W 50 stone wool or ceramic wool



Certificate No. UL-EU-01203-CPR

Page 11/45

Date of Issue 2021-09-28

Double sided linear joint seal in steel faced wall

Steel - Concrete or masonry walls  $\geq$ 150mm with a density of  $\geq$ 650kg/m³

# 

#### Key

- 1. <u>FirePro Acoustic Intumescent</u> <u>Sealant</u>
- 2. Backing Material
- 3. Rigid Wall
- 4. Steel

Substrate	Depth (mm)	Backing Material	Classification
Concrete or masonry / steel	30	Stone wool or ceramic wool (≥40mm ≥45kg/m³)	E 240 – V – X – F – W 00 to W 60, EI 60 – V – X – F – W 00 to W 60



UL-EU-01203-CPR Certificate No.

> 12/45 Page

2021-09-28 **Date of Issue** 

Double sided linear joint seal in timber faced wall

Timber - Concrete or masonry walls  $\geq$ 150mm with a density of  $\geq$ 650kg/m³

3.

2.

1.

4.

Key

- FirePro Acoustic Intumescent Sealant
- **Backing Material**
- Rigid Wall
- **Timber**

Substrate	Depth (mm)	Backing Material	Classification
Concrete or masonry / timber	30	Stone wool or ceramic wool (≥40mm ≥45kg/m³)	EI 60 – V – X – F – W 00 to W 60



Certificate No. UL-EU-01203-CPR

Page 13/45

Date of Issue 2021-09-28

Double sided seal in wall with movement

Concrete or masonry walls ≥150mm with a density of ≥650kg/m³ Key 1. FirePro Acoustic Intumescent Sealant 2. **Backing Material** Rigid Wall 1. Substrate Depth (mm) **Backing Material** Classification PE backing rod, glass E 240 - V - M 25 - F - W 00 to W 60,Concrete / masonry 20 wool, stone wool or EI 120 - V - M 25 - F - W 00 to W 60 ceramic wool



Certificate No. UL-EU-01203-CPR

Page 14/45

Date of Issue 2021-09-28

Single sided linear joint in wall with movement

Concrete or masonry walls ≥150mm with a density of ≥650kg/m³ Key 3. 1. FirePro Acoustic Intumescent Sealant Installed Either Side of Wall 2. **Backing Material** 3. Rigid Wall Depth (mm) Classification Substrate **Backing Material** Stone wool or ceramic E 240 - V - M 25 - F - W 00 to W 60,Concrete / masonry wool ( $\geq$ 75mm  $\geq$ 60kg/m<sup>3</sup>, EI 120 - V - M 25 - F - W 00 to W 60 compressed to 60%)



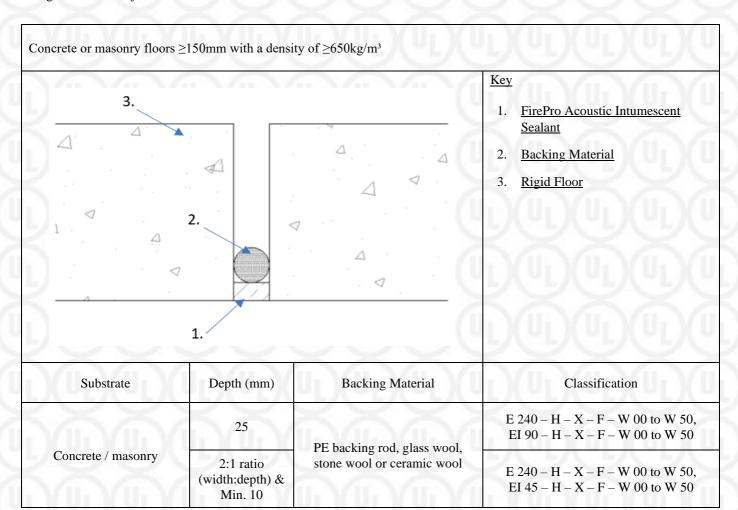
Certificate No. UL-EU-01203-CPR

Page 15/45

Date of Issue 2021-09-28

#### **Rigid Floors Minimum Thickness 150mm**

Single sided linear joint in floor from under side





Certificate No. UL-EU-01203-CPR

Page 16/45

Date of Issue 2021-09-28

Min. 10

Single sided linear joint in floor from top side

Concrete or masonry floors ≥150mm with a density of ≥650kg/m<sup>3</sup> 1. FirePro Acoustic Intumescent Sealant 2. **Backing Material** Rigid Floor Depth (mm) **Backing Material** Classification Substrate E 240 - H - X - F - W 00 to W 50, 25 EI 90 - H - X - F - W 00 to W 50PE backing rod, glass wool, Concrete / masonry 2:1 ratio stone wool or ceramic wool E 240 - H - X - F - W 00 to W 50,(width:depth) & EI 45 - H - X - F - W 00 to W 50



Certificate No. UL-EU-01203-CPR

Page 17/45

Date of Issue 2021-09-28

Single sided linear joint in steel faced floor from underside

Steel - Concrete or masonry floors ≥150mm with a density of ≥650kg/m³ Key FirePro Acoustic Intumescent 4. Sealant 3. **Backing Material** 2. Rigid Floor Steel 2. D 1. Substrate Depth (mm) **Backing Material** Classification E 240 - H - X - F - W 00 to W 50,25 EI 90 – H – X – F – W 00 to W 50 PE backing rod, glass wool, Concrete or masonry / steel 2:1 ratio stone wool or ceramic wool E 120 - H - X - F - W 00 to W 50,(width:depth) & EI 30 - H - X - F - W 00 to W 50 Min. 10



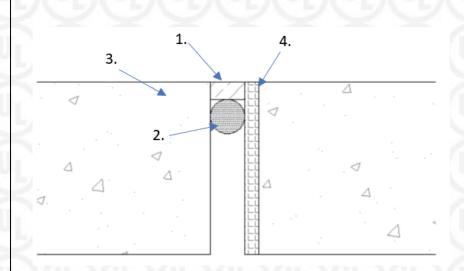
Certificate No. UL-EU-01203-CPR

Page 18/45

Date of Issue 2021-09-28

Single sided linear joint in steel faced floor from top side

Steel - Concrete or masonry floors  $\geq 150 \text{mm}$  with a density of  $\geq 650 \text{kg/m}^3$ 



#### Key

- FirePro Acoustic Intumescent
   Sealant
- 2. Backing Material
- 3. Rigid Floor
- 4. Steel

Substrate	Depth (mm)	Backing Material	Classification
	25		E 240 – H – X – F – W 00 to W 50, EI 90 – H – X – F – W 00 to W 50
Concrete or masonry / steel	2:1 ratio (width:depth) & Min. 10	PE backing rod, glass wool, stone wool or ceramic wool	E 120 – H – X – F – W 00 to W 50, EI 30 – H – X – F – W 00 to W 50



Certificate No. UL-EU-01203-CPR

Page 19/45

Date of Issue 2021-09-28

Single sided linear joint seal in timber faced floor from underside

Min. 10

Timber - Concrete or masonry floors ≥150mm with a density of ≥650kg/m³ Key FirePro Acoustic Intumescent Sealant 3. **Backing Material** Rigid Floor Timber 2. D 1. Depth (mm) Classification Substrate **Backing Material** EI 45 - H - X - F - W 00 to W 5025 Concrete or masonry / PE backing rod, glass wool, 2:1 ratio timber stone wool or ceramic wool (width:depth) & EI 30 - H - X - F - W 00 to W 50



Certificate No. UL-EU-01203-CPR

Page 20/45

Date of Issue 2021-09-28

Single sided linear joint seal in timber faced floor from top side

Timber - Concrete or masonry floors  ${\ge}150mm$  with a density of  ${\ge}650kg/m^3$ 

# 

#### Key

- FirePro Acoustic Intumescent
   Sealant
- 2. Backing Material
- 3. Rigid Floor
- 4. Timber

Substrate	Depth (mm)	Backing Material	Classification
Concrete or masonry /	25 2:1 ratio	PE backing rod, glass wool,	EI 45 – H – X – F – W 00 to W 50
timber	(width:depth) & Min. 10	stone wool or ceramic wool	EI 30 – H – X – F – W 00 to W 50



Certificate No. UL-EU-01203-CPR

Page 21/45

Date of Issue 2021-09-28

Single sided linear joint in floor from top side with movement

Concrete or masonry floors ≥150mm with a density of ≥650kg/m<sup>3</sup> Key 1. FirePro Acoustic Intumescent Sealant **Backing Material** Rigid Floor Depth (mm) Substrate **Backing Material** Classification Stone wool or ceramic wool  $(\ge 100 \text{mm} \ge 60 \text{kg/m}^3,$ EI 240 - H - M 25 - F - W 00 to W 60 Concrete / masonry compressed to 60%)



Certificate No. UL-EU-01203-CPR

Page 22/45

Date of Issue 2021-09-28

Double sided linear joint seal in floor with movement

Concrete or masonry floors ≥150mm with a density of ≥650kg/m<sup>3</sup> Key 1. FirePro Acoustic Intumescent Sealant **Backing Material** Rigid Floor Substrate Depth (mm) **Backing Material** Classification E 240 - H - M 17 - F - W 00 to W 60,PE backing rod, glass wool, 20 Concrete / masonry

stone wool or ceramic wool

27-CP-F0855 Issue: 3.1



EI 60 - H - M 17 - F - W 00 to W 60

Certificate No. UL-EU-01203-CPR

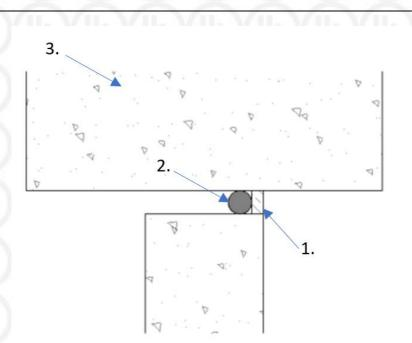
Page 23/45

Date of Issue 2021-09-28

#### **Head of Wall Minimum Thickness 150mm**

Single sided head of wall joint in floor

Concrete or masonry walls & floors ≥150mm with a density of ≥650kg/m³



#### Key

- 1. <u>FirePro Acoustic Intumescent</u> <u>Sealant Installed Either Side of</u> <u>Wall</u>
- 2. Backing Material
- 3. Rigid Floor

Substrate	Depth (mm)	Backing Material	Classification
)(II)(II)(II)(I	25	PE backing rod, glass wool, stone wool or ceramic wool	E 240 – T – X – F – W 00 to W 50, EI 90 – T – X – F – W 00 to W 50
Concrete / masonry	2:1 ratio (width:depth) & Min. 10		E 240 – T – X – F – W 00 to W 50, EI 45 – T – X – F – W 00 to W 50



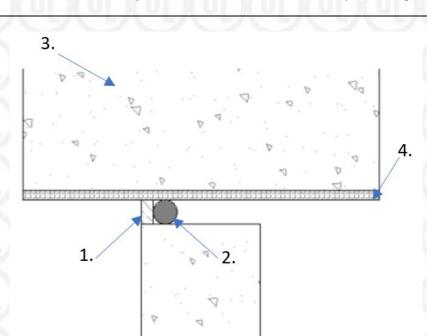
Certificate No. UL-EU-01203-CPR

Page 24/45

Date of Issue 2021-09-28

Single sided head of wall joint with steel face

Steel - Concrete or masonry walls & floors ≥150mm with a density of ≥650kg/m³



#### Key

- 1. <u>FirePro Acoustic Intumescent</u> <u>Sealant Installed Either Side of</u> <u>Wall</u>
- 2. Backing Material
- 3. Rigid Floor
- 4. Steel

Substrate	Depth (mm)	Backing Material	Classification	
	25		E 240 – T – X – F – W 50, EI 90 – T – X – F – W 50	
Concrete or masonry / steel	2:1 ratio (width:depth) & Min. 10	PE backing rod, glass wool, stone wool or ceramic wool	E 240 – T – X – F – W 00 to W 50, EI 30 – T – X – F – W 00 to W 50	



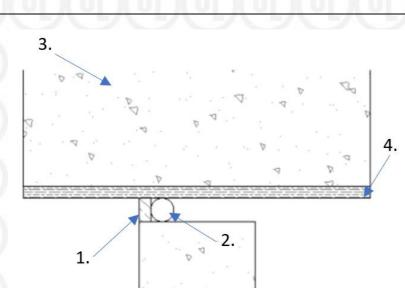
Certificate No. UL-EU-01203-CPR

Page 25/45

Date of Issue 2021-09-28

Single sided head of wall joint in timber face

Timber - Concrete or masonry walls & floors  $\geq 150 mm$  with a density of  $\geq 650 kg/m^3$ 



#### Key

- FirePro Acoustic Intumescent
   Sealant Installed Either Side of
   Wall
- 2. Backing Material
- 3. Rigid Floor
- 4. Timber

Substrate	Depth (mm)	Backing Material	Classification
	25		EI 45 – T – X – F – W 00 to W 50
Concrete or masonry / timber	2:1 ratio (width:depth) & Min. 10	PE backing rod, glass wool, stone wool or ceramic wool	EI 30 – T – X – F – W 00 to W 50



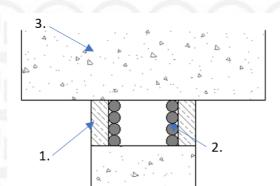
Certificate No. UL-EU-01203-CPR

Page 26/45

Date of Issue 2021-09-28

Double sided head of wall joint with movement

Concrete or masonry walls & floors ≥150mm with a density of ≥650kg/m³



- Key
  - 1. FirePro Acoustic Intumescent Sealant
  - 2. Backing Material
- 3. Rigid Floor

A	
	Ť

Substrate	Depth (mm)	Backing Material	Classification
Concrete / masonry	20	PE backing rod, glass wool, stone wool or ceramic wool	E 240 – T – M 17 – F – W 00 to W 60, EI 60 – T – M 17 – F – W 00 to W 60

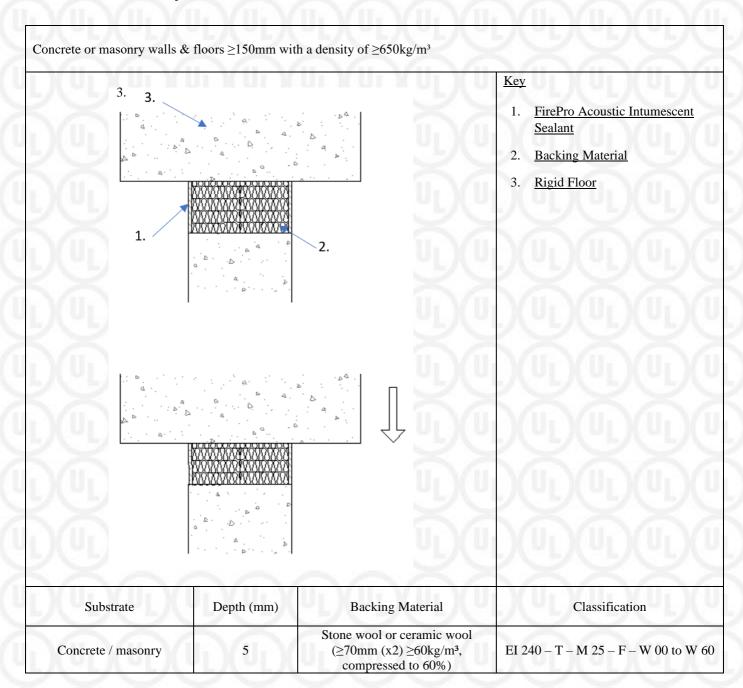


Certificate No. UL-EU-01203-CPR

Page 27/45

Date of Issue 2021-09-28

Double sided head of wall joint with movement





Certificate No. UL-EU-01203-CPR

Page 28/45

Date of Issue 2021-09-28

#### Flexible or Rigid Walls Minimum Thickness 75mm

Double sided linear joint in wall

Flexible or Rigid Walls ≥75mm Key FirePro Acoustic Intumescent Sealant 3. **Backing Material** Flexible wall 2. Substrate Depth (mm) **Backing Material** Classification Flexible / Flexible Stone wool or ceramic wool E 60 - V - X - F - W 00 to W 25, 12.5 EI 45- V - X - F - W 00 to W 25  $(50 \text{mm } 45 \text{kg/m}^3)$ Masonry / masonry



Certificate No. UL-EU-01203-CPR

Page 29/45

Date of Issue 2021-09-28

#### Flexible or Rigid Walls Minimum Thickness 120mm

Double sided linear joint in wall

exible or Rigid Walls ≥120r	nm		
2.		3.	<ol> <li>Key</li> <li>FirePro Acoustic Intumescent Sealant</li> <li>Backing Material</li> <li>Flexible Wall</li> </ol>
Substrate	Depth (mm)	Backing Material	Classification
Flexible / Flexible  Masonry / masonry	12.5	PE backing rod, glass wool, stone wool or ceramic wool	EI 120 – V – X – F – W 00 to W 20



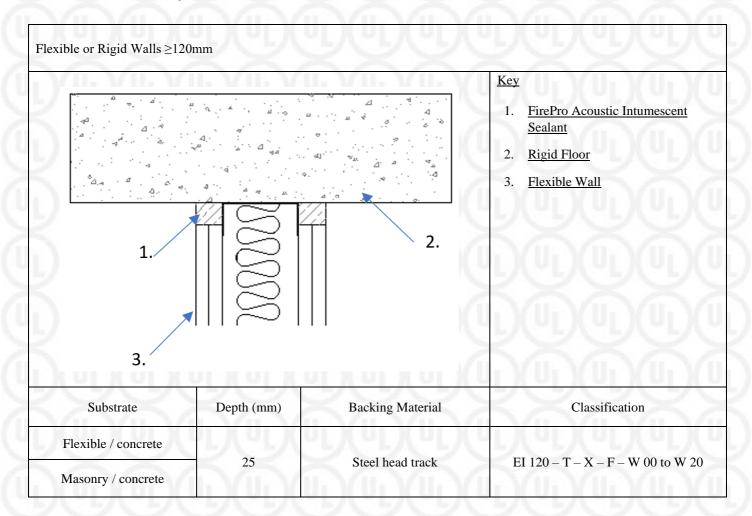
Certificate No. UL-EU-01203-CPR

Page 30/45

Date of Issue 2021-09-28

#### Flexible Head of Walls Minimum Thickness 120mm

Double sided head of wall joint





Certificate No. UL-EU-01203-CPR

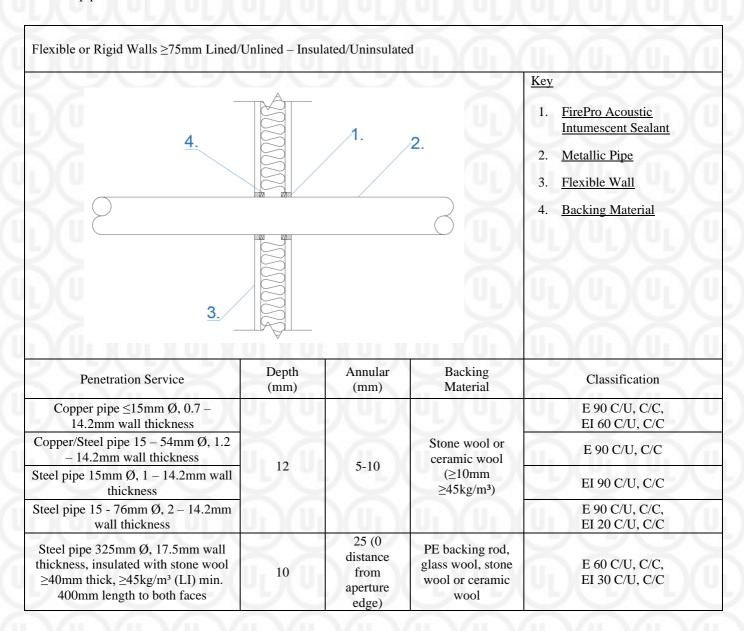
Page 31/45

Date of Issue 2021-09-28

#### **Penetration Seals**

Flexible or Rigid Walls Minimum Thickness 75mm

Metallic pipes





Certificate No. UL-EU-01203-CPR

Page 32/45

Date of Issue 2021-09-28

Single cables

Flexible or Rigid Walls ≥75mm Lined/Unlined – Insulated/Uninsulated Key FirePro Acoustic Intumescent Sealant 2. Single Cable 3. Flexible Wall 4. Backing Material Maximum Depth Backing Penetration Service Aperture Size Classification Material (mm) (mm) PE backing rod, glass D1 cable\* 10 100 Ø wool, stone wool or E 60, EI 45 ceramic wool Stone wool or E 90, EI 60 B cable\* 12 25 Ø ceramic wool (10mm  $45 \text{kg/m}^3$ )



<sup>\*</sup> As defined in EN 1366-3: 2009, Annex A

Certificate No. UL-EU-01203-CPR

Page 33/45

Date of Issue 2021-09-28

#### Cable trunking

Flexible or Rigid Walls ≥75mm – Lined/Unlined – Insulated/Uninsulated Key FirePro Acoustic Intumescent Sealant Metal Trunking Filled with Cables Flexible Wall Firepro Intumescent Pillow CE **Backing Material** Maximum Minimum Backing Depth Penetration Service Distance to Edge Classification Aperture Material (mm) Size (mm) of Aperture (mm) PE backing rod, Steel trunking up to glass wool, 10 170 x 170 0 E 60, EI 20 150mm x 150mm stone wool or ceramic wool PE backing rod, Steel trunking up to glass wool, 10 70 x 70 E 60, EI 45 50mm x 50mm stone wool or ceramic wool



Certificate No. UL-EU-01203-CPR

Page 34/45

Date of Issue 2021-09-28

Insulated metallic pipes

Flexible or Rigid Walls  $\geq$ 75mm - Lined/Unlined - Insulated/Uninsulated Key FirePro Acoustic Intumescent Sealant 5. Metal Pipe Flexible Wall **Stone Wool Insulation Backing Material** Maximum Minimum Depth Backing Penetration Service Annular Distance to Edge Classification Material (mm) (mm) of Aperture (mm) Copper/Steel Pipe 159mm PE backing rod, Ø, 2-14.2mm wall E 60 C/U, C/C, glass wool, thickness insulated with 10 10 0 stone wool or EI 45 C/U, C/C stone wool >50mm thick, ceramic wool  $\geq 90 \text{kg/m}^3 \text{ (C/S)}$ 



Certificate No. UL-EU-01203-CPR

Page 35/45

Date of Issue 2021-09-28

#### Cable trays

Flexible or Rigid Walls ≥75mm – Lined/Unlined – Insulated/Uninsulated Key FirePro Acoustic Intumescent Sealant 4. Cable Tray Flexible Wall **Backing Material** Maximum Minimum Depth Aperture Backing Penetration Service Classification Distance to Edge (mm) Size (mm) (h Material of Aperture (mm) xw) Steel cable tray ≤450mm PE backing rod, wide loaded with cables glass wool, 10 470 x 100 0 E 60, EI 20  $\leq 21$ mm Ø + C1, C2, C3 stone wool or cables\* ceramic wool Steel cable tray ≤450mm wide loaded with cables PE backing rod,  $\leq 21$ mm Ø + C1, C2, C3 glass wool, EI 45 cables\*with insulation 10 470 x 100 stone wool or  $\leq$ 40mm thick  $\leq$ 45kg/m<sup>3</sup>, ceramic wool < 400mm either side of the wall (L/I)



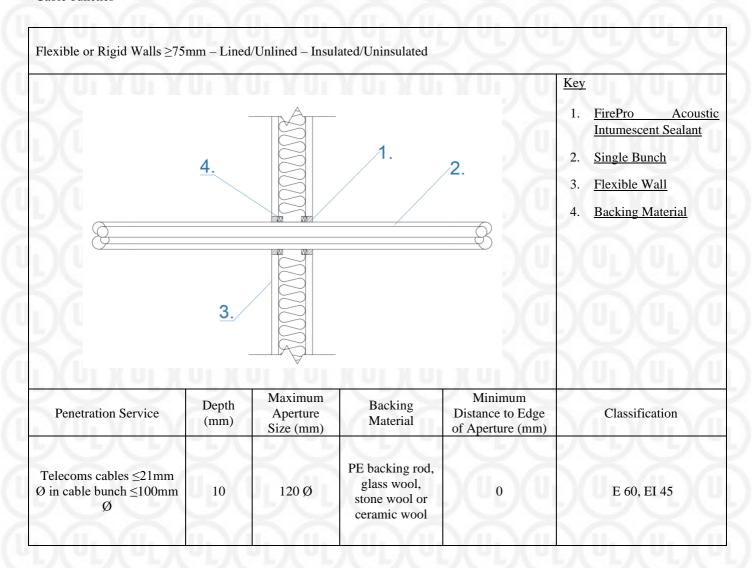
<sup>\*</sup> As defined in EN 1366-3: 2009, Annex A

Certificate No. UL-EU-01203-CPR

Page 36/45

Date of Issue 2021-09-28

#### Cable bunches





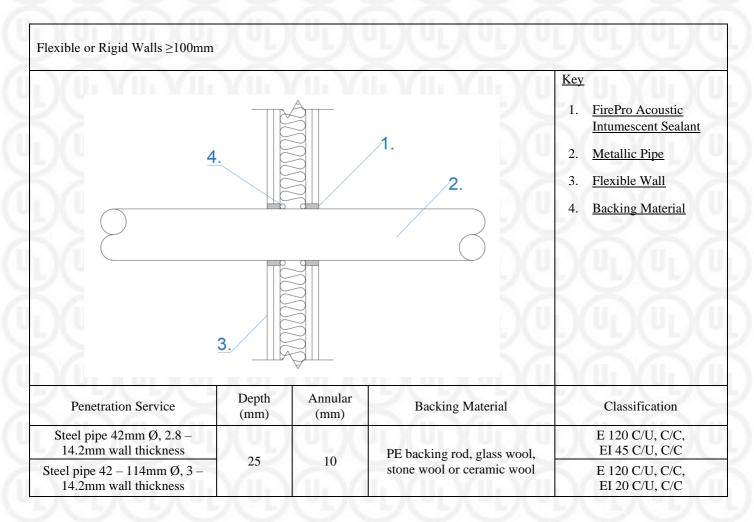
Certificate No. UL-EU-01203-CPR

Page 37/45

Date of Issue 2021-09-28

#### Flexible or Rigid Walls Minimum Thickness 100mm

Metallic pipes



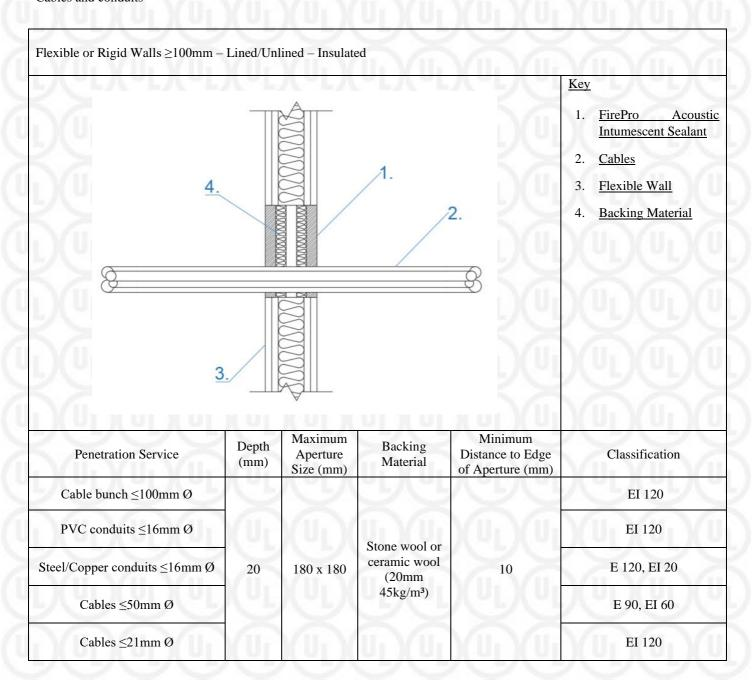


Certificate No. UL-EU-01203-CPR

Page 38/45

Date of Issue 2021-09-28

Cables and conduits





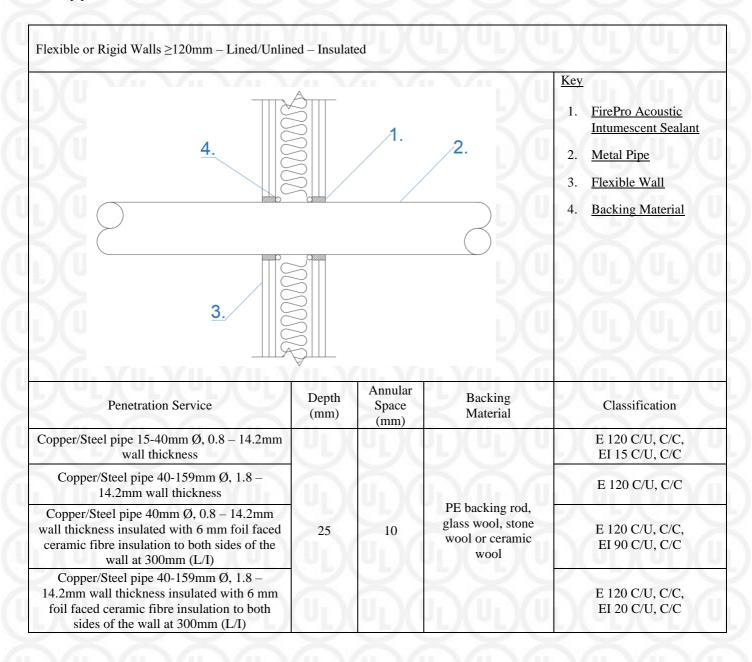
Certificate No. UL-EU-01203-CPR

Page 39/45

Date of Issue 2021-09-28

#### Flexible or Rigid Walls Minimum Thickness 120mm

Metal pipes





Certificate No. UL-EU-01203-CPR

Page 40/45

Date of Issue 2021-09-28

#### Cable trays

Flexible or Rigid Walls ≥120mm – Lined/Unlined – Insulated Key FirePro Acoustic **Intumescent Sealant** Cable Tray/Cables Flexible Wall **Backing Material** Maximum Minimum Depth Aperture Penetration Service **Backing Material** Classification Distance to Edge (mm) Size (mm) of Aperture (mm) (w x h)Stone wool or Steel cable tray ≤450mm ceramic wool wide loaded with cables 25 490 x 100 20 E 120, EI 90 (>35mm ≤21mm Ø  $\geq 80 \text{kg/m}^3$ ) PE backing rod, C1, C2, D1 and D2 glass wool, stone 25 200 x 100 20 E 90, EI 60 Cables\* wool or ceramic wool



<sup>\*</sup> As defined in EN 1366-3: 2009, Annex A

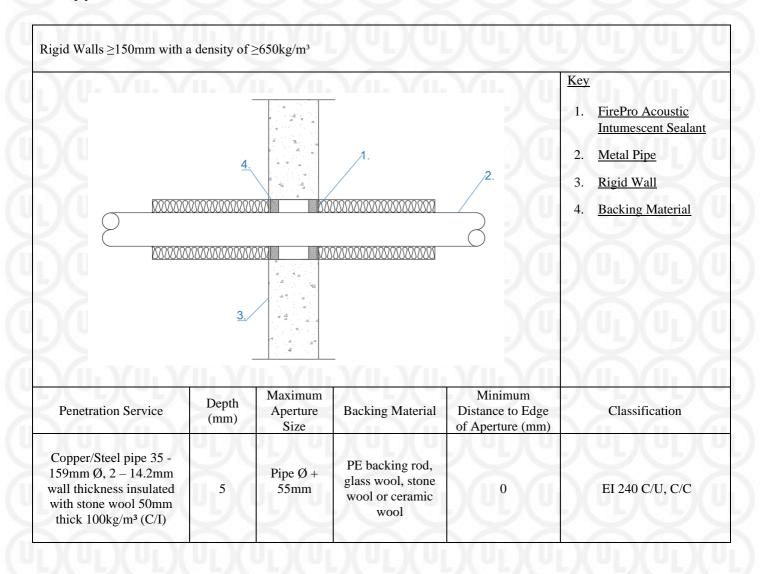
Certificate No. UL-EU-01203-CPR

Page 41/45

Date of Issue 2021-09-28

#### Rigid walls Minimum Thickness 150mm

Metal pipes



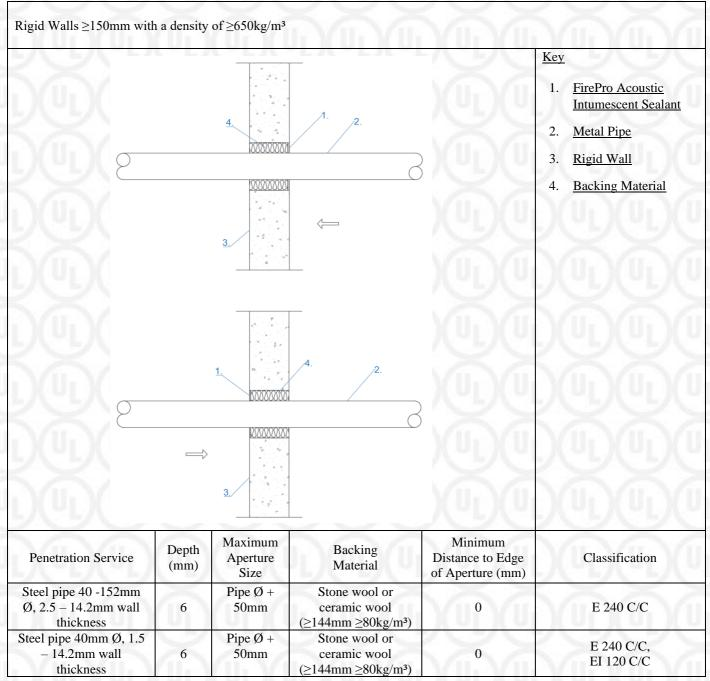


Certificate No. UL-EU-01203-CPR

Page 42/45

Date of Issue 2021-09-28

Metal pipes with single sided access





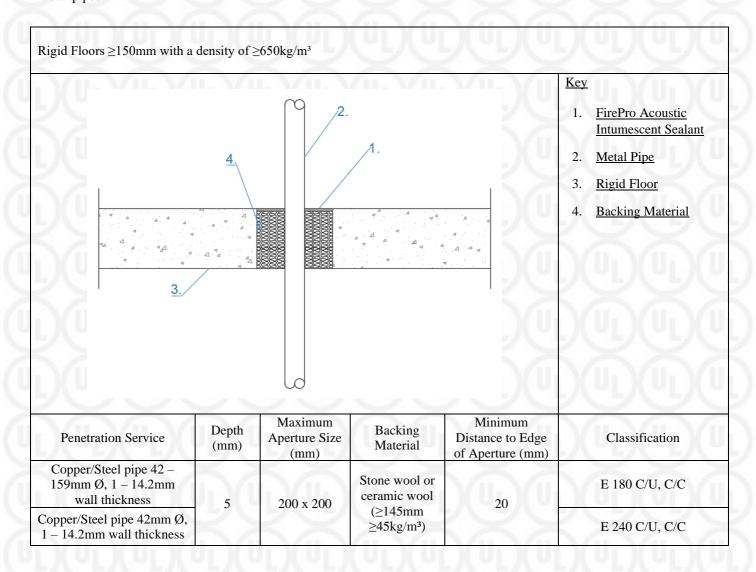
Certificate No. UL-EU-01203-CPR

Page 43/45

Date of Issue 2021-09-28

#### **Rigid Floors Minimum Thickness 150mm**

Metal pipes



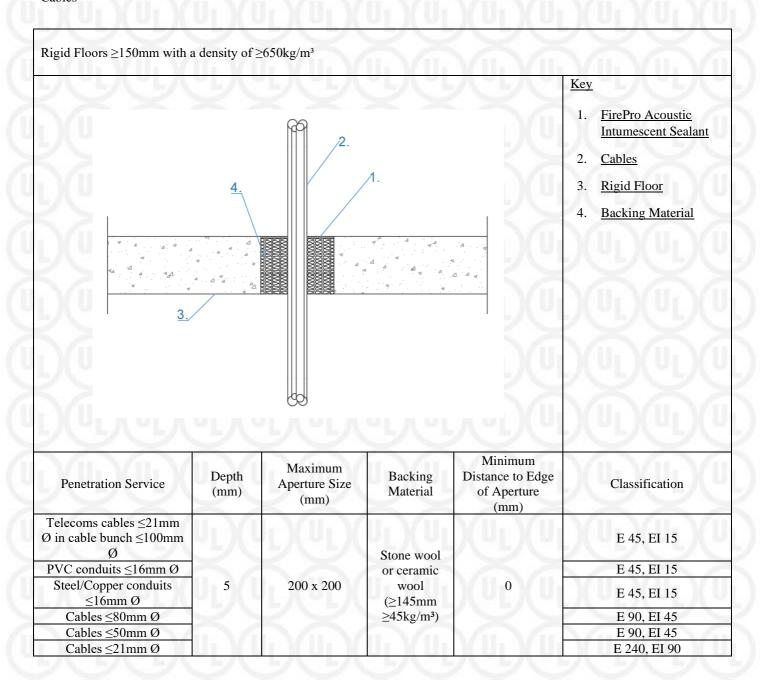


Certificate No. UL-EU-01203-CPR

Page 44/45

Date of Issue 2021-09-28

Cables





Certificate No. UL-EU-01203-CPR

Page 45/45

Date of Issue 2021-09-28

The UL-EU Mark, as displayed below, shall appear on certified products only. Minimum size is not specified, as long as the Mark is legible. The following is suggested.



The minimum height of the registered trademark symbol ® shall be 1 mm. When the overall diameter of the UL-EU Mark is less than 9.5 mm, the trademark symbol may be omitted if it is not legible to the naked eye.

The UL-EU Mark may appear on a label, nameplate, or may be cast, stamped or molded into the product. When appearing on a label or nameplate, the Manufacturer's name or trademark along with a model number are also required on that same label or nameplate. If cast, stamped or molded, the Manufacturer's name or trademark and model number shall also appear elsewhere on the product.

All content shall be in accordance with the details provided on this UL-EU Certificate.

#### **PROCUREMENT**

The Production site may reproduce the Mark or obtain it from a UL authorized supplier. The list of UL authorized suppliers can be found on UL's online directory at www.ul.com.

